PVM9225SRSS

GE Profile™ 2.2 Cu. Ft. Over-the-Range Sensor Microwave Oven

DIMENSIONS AND INSTALLATION INFORMATION (IN INCHES)

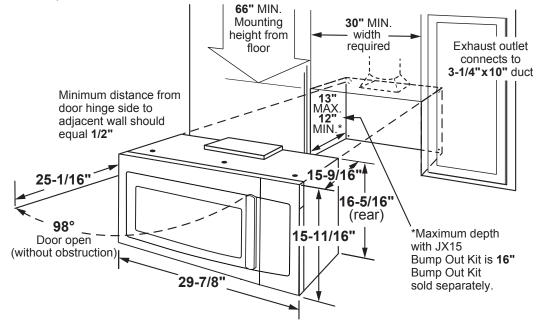
NOTE: Requires 120V grounded outlet. Electrical receptacle must be located in cabinet above microwave oven. No additional wiring, venting or cabinet rebuilding necessary in many cases. Complete detailed, easy-to-follow installation instructions and convenient full-size templates are packed with the microwave oven.

IMPORTANT INFORMATION: When installing the microwave oven over a range, allow minimum of 2" from bottom of microwave oven to top of range backguard to allow for removal of light covers.

VENTILATION OPTIONS: The microwave ovens are designed for adaptation to the following three types of ventilation:

- -Outside exhaust (vertical as shown)
- -Outside exhaust (horizontal)
- -Recirculating (non-vented ductless see Filter Kit drawing)

INSTALLATION INFORMATION: This information is not intended to be used for installing unit described. Before installing, consult installation instructions packed with product/kit for current dimensional data.







PVM9225SRSS

GE Profile™ 2.2 Cu. Ft. Over-the-Range Sensor Microwave Oven

DIMENSIONS AND INSTALLATION INFORMATION (IN INCHES)

HOOD EXHAUST DUCT: Outside ventilation requires a HOOD

EXHAUST DUCT. Read the following carefully.

EXHAUST CONNECTION: The hood exhaust has been designed to mate with a standard 3-1/4" x 10" rectangular duct. If a round duct is required, a rectangular-to-round transition adaptor must be used. Do not use less than a 6" diameter duct.

REAR EXHAUST: If a rear or horizontal exhaust is to be used, care should be taken to align exhaust with space between studs, or wall should be prepared at the time it is constructed by leaving enough space between the wall studs to accommodate exhaust.

MAXIMUM DUCT LENGTH: For satisfactory air movement, the total duct length of 3-1/4" x 10" rectangular or 6" diameter round duct should not exceed 140 equivalent feet.

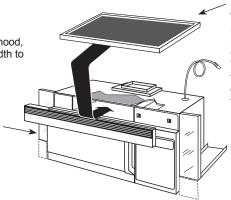
ELBOWS, TRANSITIONS, WALL AND ROOF CAPS, etc., present additional resistance to airflow and are equivalent to a section of straight duct which is longer than their actual physical size. When calculating the total duct length, add the equivalent length of all transitions and adaptors plus the lengths of all straight duct sections. The chart below shows the approximate feet of equivalent length of some typical ducts.

DUCT	EQUIVALENT FEET
A. Rectangular-To-round	
Transition Adaptor	5 ft.
B. Wall Cap	40 ft.
C. 90° Elbow	10 ft.
D. 45° Elbow	5 ft.
E. 90° Elbow	25 ft.
F. 45° Elbow	5 ft.
G. Roof Cap	24 ft.

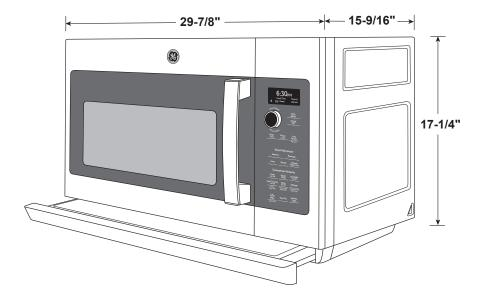
GE APPLIANCES

OPTIONAL ACCESSORIES

Filler Panel Kits JX36BSS
When replacing a 36" range hood, this kit fills in the additional width to provide a custom built-in appearance. For installation between cabinets only; not for end-of-cabinet installation.
Each kit contains two 3"-wide filler panels.



Filter Kit
WB02X35607
(included)
Recirculating
Charcoal Filter Kit
To be used when
the microwave oven
cannot be vented to
the outside.



PVM9225SRSS

GE Profile™ 2.2 Cu. Ft. Over-the-Range Sensor Microwave Oven

FEATURES AND BENEFITS

Extendouble – Extend the built-in vent for additional cooktop ventilation that doubles the capture rate for smoke and odors.

Sensor Cooking Controls – Microwave sensor cooking automatically adjusts time and heating power to optimize results.

2.2 cu. ft. Capacity – This large capacity microwave gives you all the space you need to cook and reheat your favorites.

400 CFM Range Hood – Quickly remove smoke, steam and odors with a powerful ventilation hood that has four speeds.

Chef Connect – Sync your clocks and range elements with the smart microwave's surface light and vent.

Steam Clean – A steam cleaning mode makes it easy to clean spills and stuck-on food in no time.

LED Cooktop Lighting – Illuminate your cooking surface with bright over-the-stove lighting that saves energy and reduces maintenance costs.

Capture Rate – Thanks to the extended vent, the microwave capture rate is double the rate of typical over-the-range models.

Model PVM9225SRSS - Stainless Steel

