100*80mm

128g 铜板纸

3折页,双面印刷

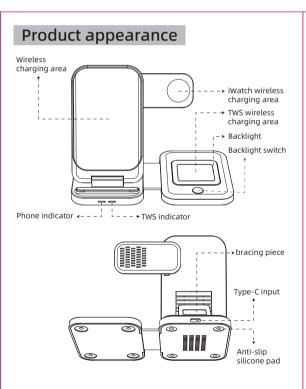
英文

Instruction manual Fold 3-in-1 wireless charger

FCC Warning Statement

Changes or modifications not expressly approved by the party responsible for compliance could void the user's authority to operate the equipment. This equipment has been tested and found to comply with the limits for a Class B digital device, pursuant to Part 15 of the FCC Rules. These limits are designed to provide reasonable protection against harmful interference in a residential installation. This equipment generates uses and can radiate radio frequency energy and, if not installed and used in accordance with the instructions, may cause harmful interference to radio communications. However, there is no guarantee that interference will not occur in a particular installation. If this equipment does cause harmful interference to radio or television reception, which can be determined by turning the equipment off and on, the user is encouraged to try to correct the interference by one or more of the following

- Reorient or relocate the receiving antenna.
- Increase the separation between the equipment and receiver.
- Connect the equipment into an outlet on a circuit different from that to which the receiver is connected.
- Consult the dealer or an experienced radio/TV technician for help.



Instructions for use

- 1. Please connect this wireless charger to the 5V3A, 9V/3A adapter through the Type-c fast charging cable and connect the source
- 2. Put the phone in the mobile phone charging area and the mobile phone
- 3. Place the watch in the watch charging area to charge the watch 4. Put the wireless charging Bluetooth earphone box in the earphone charging area to charge the earphone

LED status

mode	TWS indicator	Phone indicator
Power	Bright blue light	Bright blue light
Standby	The blue light is always on	The blue light is always on
TWS charging	Blue light to green light	Blue light standby
Phone charging	Blue light standby	Blue light to green light
Protection features	The blue light flashes	Blue light flashes
full	The lights go out	The lights go out

note!

In order to ensure the safety and efficiency of charging three devices at the same time, it is recommended to use adapters and fast charging cables above 9V/2A, such as mobile phone fast charging part power to reach 15W, you must use 9V/3A or 12V/2A adapters and fast charging cables. (If you use an adapter below 5V/2A, this charger may not be able to charge three devices at the same time)

Product parameters

Fold 3-in-1 wireless charger

Product size

130*78*29mm

Material

ABS+PC

Wireless charging effective distance

Fold Operating instructions

DC5V/3A 9V/3A

Output (phone)

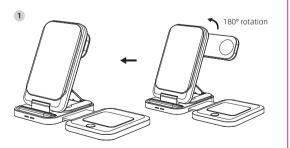
Output (TWS)

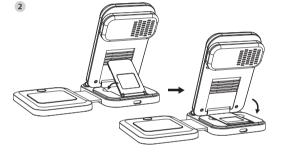
Output (iWatch)

5W(Max)

2.5W(Max)

5W/7.5W/10W/15W(Max)





180° magnetic fold



8 magnets adsorb steadily

Notes

Applicable equipment

Adapter selection

supports 15W load:

Do not put metal debris or magnetic cards on the charging pad, it may cause the charger to heat up!

Please check whether the mobile phone supports wireless charging.

wireless charging standards; By magnetic induction

Enables short-range wireless power transfer.

This product supports fast wireless charging function and conforms to QI

When using a 5V/2A output adapter, the wireless charger supports a 5W

*In order to ensure the normal use of the charger, it is recommended to

load. When using QC3.0 compliant adapters, the wireless charger

Foreign objects should be removed when alarming! Slight heating is normal, and it will heat up during the charging of the mobile phone battery!

Do not place the charger near fire sources or corrosive environments!

Packing list

Wireless charger X1 USB cable X1 Instruction manual X1





