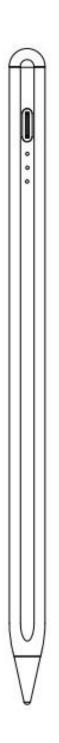

Kadlun Stylus Pen for iPad



User Manual

Please Read it carefully Before Using Products

Product Structure



Touch Key

Double Tap the top to turns on/off easily





Type-C Port

Built-in high quality rechargeable battery. Working time is 8 hours

Magnetic Attaches

The stylus pencil can be attached to the side of your tablet, avoid loss, convenient to carry





Easy to replace

1.5mm fine tip easy to replace more precisely and smoothly

LED Indicator Instruction



the three blue lights are all lighting up The Battery Capacity is 70%~100%



the two of them are lighting up The Battery Capacity is 30%~70%



the one of them is lighting up The Battery Capacity is 5%~30%

Low Battery	Light A flashing	Battery 0%~5%
Being Charged	Light A flashing	Battery 5%~30%
	Light A on , light B flashing	Battery 30%~70%
	Light A & B on , light C flashing	Battery 70%~95%
Fully Charged	Light A ,B & C on	Battery 100%

Compatibile Models

1. How to check the model number (AXXX)

- 1) [Settings]→[About]→[Model Number] (click the Code MXXX/X once)
- 2) Check it on the back of your iPad



2. Compatible models

iPad Mini

iPad Mini 5th--A2133/A2124/A2126/A2125

iPad Mini 6th -- A2569

iPad

iPad 2018/2019 6th/7th-- A1893/A1954 /A2197/A2200/A2198

iPad 2020 8th --A2270/A2428/A2429/A2430

iPad 2021 9th -- A2605 A2604 A2603

iPad Air

iPad Air 3rd--A2152/A2123/A2153/A2154

iPad Air 4th--A2316/A2325

iPad Air 5th--A2588/A2591

iPad Pro

iPad Pro 11" 1st A2013 A1934 A1979

iPad Pro 11"2rd A2228 A2231 A1980

iPad Pro 11"3rd A2377 A2459 A2301 A2406

iPad Pro 12.9' (3rd)--A1876/A2014/A1895/A1983

iPad Pro 12.9" (4th)-- A2229/A2233/A2069/A2232

iPad Pro 12.9" (5th)-- A2379/A2461/A2462

3. Incompatible models

iPad 1st / 2nd / 3rd / 4th / 5th:

A1219 / A1337 / A1395 / A1396 / A1397 / A1416/ A1430 / A1403/

A1458 / A1459 / A1460 / A1822 / A1823

iPad Air 1st / 2nd:

A1474 / A1475 / A1476 / A1566/ A1567

iPad Pro 9.7"/10.5":

A1673 / A1674 / A1675/ A1701 / A1709 / A1852

iPad Pro 12.9" 1st / 2nd :

A1584 / A1652 / A1670 / A1671 / A1821

iPad Mni 1st / 2nd / 3rd / 4th:

A1432 / A1454 / A1455/ A1489 / A1490/ A1491 / A1599 / A1600 / A1538

iPhone Android Microsoft and Anyother touchscreen devices because it is specially designed for iPad launched and first sold in 2018 ~ 2021

Question & Answers

1. Q: Does this pencil need for iPad Bluetooth pairing?

A: No, Just Double touch the top of pen once. it will automatically connect to the tablet

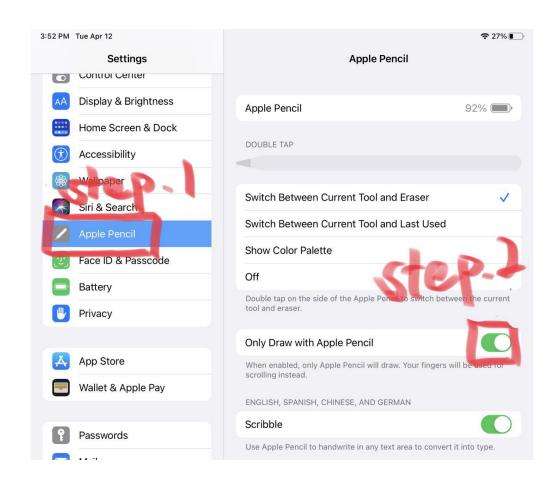
2. Q: Why is this pen not automatically connect with iPad?

A: First check if the pen is fully charged.

Second, whether your tablet is compatible with pencil.

Third, if you have connected an Apple Pencil pencil with Bluetooth, disconnect it and disable "Drawing Only with Apppencil" as follows:

[Setting] → [Apple Pencil] → Disable [Only Draw Apple Pencil]



3. Q: Do I need to turn off the Bluetooth when using this pen?

A: No, You can use the pen when the Bluetooth is on, as follow

 $[Setting] \rightarrow [Bluetooth] \rightarrow [\hat{i}]$ of Apple Pencil $] \rightarrow [Foget this Device]$

→ Click [Forget Device]

